Overhead and **Swing Doors**

To Fit Every Application



Overhead

Dry Freight

- · Wood
- Aluminum Covered
- · Armor Plate
- · City Cargo Fleetstar™
- WeatherTite™
- Compartment

Insulated

- 1-1/8" PolarGuard®
- 2-1/2" PolarGuard®



Swing Doors

- · Wood Core
- ArmorPlate™



- Style of door to fit every application: Dry Freight, Insulated, Swing
- · Engineered and custom built to fit every size trailer or truck body.
- Every TODCO door component has been engineered and manufactured to the highest standards for strength, durability and reliability.
- Walkramps: Aluminum, UltraGrip, Open Grate, Curb Ramps
- · Aftermarket Parts, Load Bars, Rear Frame Close-out Kits

Industry Tested -Industry Approved Since 1957

www.todco.com





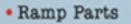
Aftermarket Parts


Reduce your Cost Per Mile, Specify Genuine TODCO® Parts


- · Hardware
- · Seals

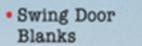


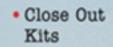












Gaskets



810



